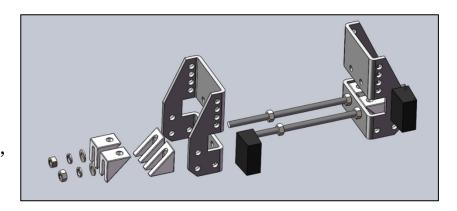


TROLLEY BEAM END STOP

Key Specifications:

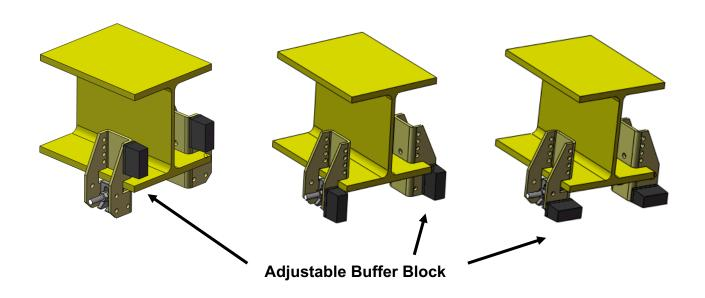
- BEAM WIDTH: 4.25" TO 21.65"

- MAX BEAM THICKNESS: 1.18"

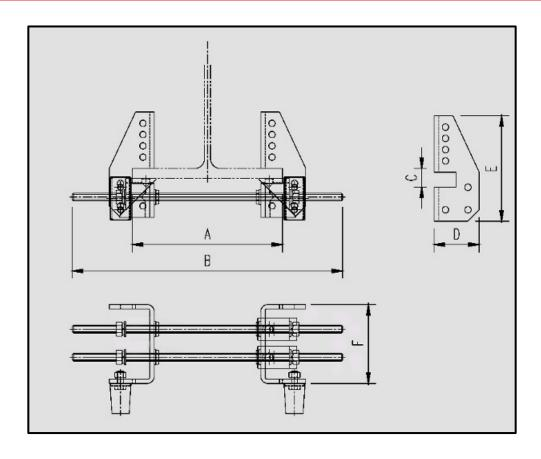


Clamps directly onto a beam's flange. Fully Adjustable.

The Bison End Stops are a great solution to simply clamp on stops for your monorail or bridge to prevent a hoist or trolley from traveling further than the clamping point. Fits W-Beams. Includes full assembly (nuts, bolts, buffer blocks, threaded rods, and brackets). The adjustable buffer blocks allow for compatibility of a wide range of hoist and trolley brands. The adjustable flange width accommodates for a variety of beam profiles.







DIMENSIONS

Α	В	С	D	Е	F
4.25" – 21.65"	25"	1.18"	2.36"	5.9"	4.3"

- Galvanized Steel
- Impact Force 20,000 lbs. @ 33ft/min.
- Impact Force 4,000 lbs. @ 92 ft/min.

COMES WITH 2 SETS OF THE ABOVE TESH30-63 IN A BOX