LINEAR ACTUATORS



XT Series

CAPACITY: 450 - 1250 lbs (2000 - 5500 N)

SPEED: 0.24 - 0.88 in/s (6.1 - 22.3 mm/s)

VOLTAGE: 24 VDC

TEMPERATURE RANGE: -13°F to 150°F (-25°C to 65°C)

ENVIRONMENTAL RATING: IP66 protection





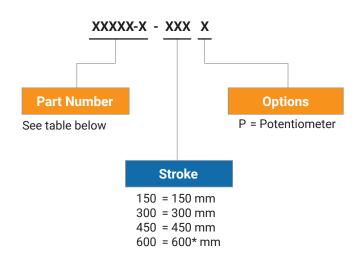
FEATURES & BENEFITS

- Safe operation with internal limit switches to stop motion at fully retracted and fully extended positions
- Keyed translating tube eliminates the need for restraining torque
- Withstand the elements with IP66 protection for rugged outdoor environments
- Improved strength from zinc die cast housing
- ETL testing to UL standards provides assurance of safety
- Manual drive feature for positioning the actuator without power
- Corrosion resistant, aluminum outer tube

OPTIONS

- Positioning feedback via potentiometer
- Design custom configurations with our application engineering team

CATALOG NUMBER CONFIGURATION KEY



XT450-2-150P = 450 lbs. Capacity, 24 VDC, 150 mm stroke, Potentiometer

PART NUMBERS and PRODUCT SPECIFICATIONS

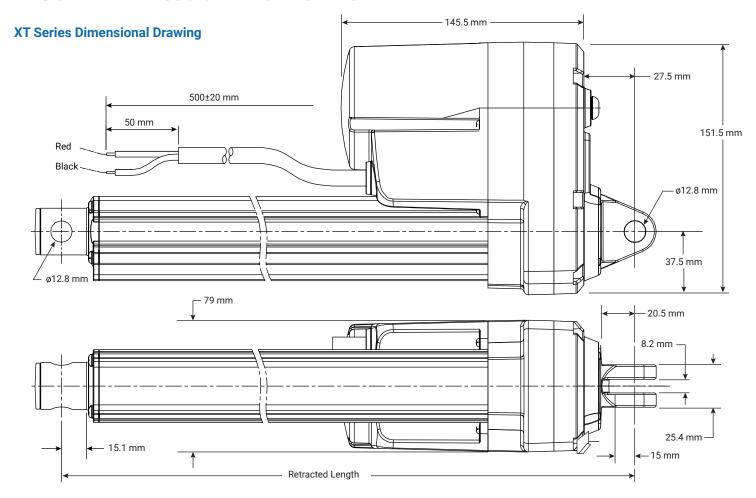
Part Number	Series	Voltage		Available Stroke Length	Speed at Rated Load	Current Draw at Rated Load	Temp. Range	Restraining Torque	Duty Cycle at Rated Load	Screw	Mechanical Brake	Clutch	Limit Switches
#	Prefix	VDC	lbs (N)	in (mm)	in/s (mm/s)	A	°F (°C)		%	Туре			
XT450-2	XT	24	450 (2000)	5.9 (150) 11.8 (300) 17.7 (450) 23.6 (600)*	.88 (22.3)	7.5	-13 to 150 (-25 to 65)	Keyed	25	ACME	_	-	Included
XT750-2		24	750 (3300)		.44 (11.1)	8.0	-13 to 150 (-25 to 65)	Keyed	25	ACME	_	_	Included
XT1250-2		24	1250 (5500)		.24 (6.1)	6.8	-13 to 150 (-25 to 65)	Keyed	25	ACME	_	_	Included

^{*}Stroke length on 600mm with POT is 22.4 in. (570mm)

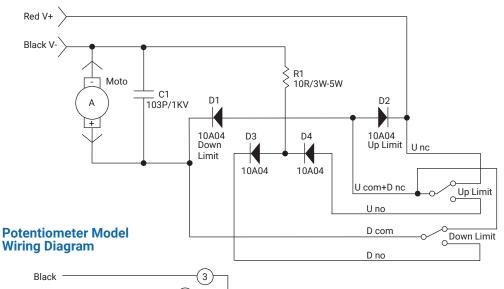
LINEAR ACTUATORS XT Series



DIMENSIONAL DRAWINGS and WIRING DIAGRAMS



Standard Model Wiring Diagram



		With PC		With POT			
Series	Stroke	Retra Len		Retracted Length			
	Length	in	mm	in	mm		
	150	11.8	284	12.0	304		
XT	300	17.9	454	18.7	474		
Λ1	450	25.0	634	25.7	654		
	600*	32.0	814	32.8	804		

*Stroke length on 600 mm with POT is 570mm