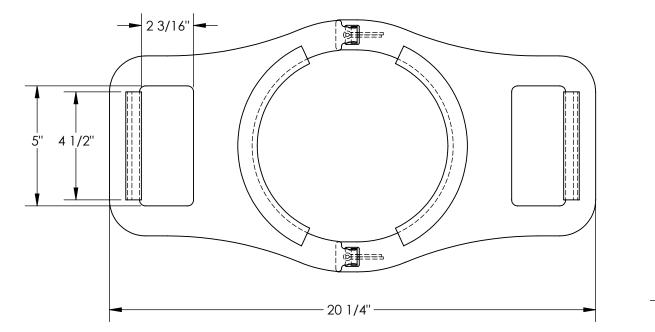
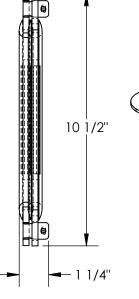
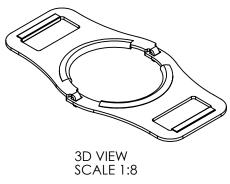
APPROX WEIGHT: 7.33 lbs. DOES NOT INCLUDE WEIGHT OF POWER OR PACKAGING!!!

APPROX WEIGHT: 7.33 lbs. DOES NOT INCLUDE WEIGHT OF POWER OR PACE \*\*\* ANY ADDITIONS, DELETIONS, OR OMISSIONS MUST BE CORRECTED ON THIS DRAWING AS THIS DRAWING WILL BE CONSIDERED ALL INCLUSIVE \*\*\* ALL GRAPHICS PROVIDED ARE FOR REFERENCE ONLY. IF CERTAIN DIMENSIONS ARE CRITICAL PLEASE VERIFY THOSE DIMENSIONS WITH YOUR SALESPERSON







## STANDARD FEATURES

MODEL NUMBER IS CYL-M-7 OVERALL WIDTH IS 20 1/4" **OVERALL HEIGHT IS 1 1/4"** OVERALL DEPTH IS 10 1/2" MAX. CAPACITY IS 200 LBS. MAX. CYLINDER SIZE IS Ø7" FOR USE WITH Ø7" CYLINDERS **RUBBER GRIPPING ON HANDLES & CENTER** STEEL CONSTRUCTION TOUGH BAKED IN POWDER COATED YELLOW FINISH

## SPECIAL FEATURES

NONE

			D	IMENSION I	OLERANCE ± 1/4"
	<ul> <li>A REPRESENTED SATISFIES DESIGN AND DIMENSION</li> <li>REQUIREMENTS. I ALSO ACKNOWLEDGE MY DUTY TO CONFIRM PRODUCT AND INSTALLATION</li> <li>COMPLIANCE WITH ALL APPLICABLE FEDERAL, STATE AND LOCAL REGULATIONS AND STANDARDS.</li> <li>ANY MODIFIED UNITS ARE NON-RETURNABL</li> </ul>				DIMENSION E MY DUTY TO LATION DERAL, STATE NDARDS. EETURNABLE
	V A	Signed:			Date:
	L	Printed Name:			
	LEAD TIME WILL START UPON RECEIPT OF SIGNED APPROVAL DRAWING				
FOR INTERNAL USE ONLY	DISTR	IBUTOR'S NAME:			P.O.# X
PROJECT SIGN OFF	V	ESTIL MANUFAC	CTURIN	١G	W.O.# X
SALES		WN BY: -	DATE:		SALES: X
ENG.		IJM	10,	/10/13	
FAB.	REFER	RENCE: X		SCALE: 1:4	FILE NAME:
POWER	QUO'	ted lead time: X	QUOTE #	1	40-007-078

## DIMENSION TO EDANCE + 1//