## **TELE-PRO® DAVIT CRANE**

Individually tested and certified at 125% W.L.I

OZTP500DAV, OZTP1200DAV, OZTP2500DAV

[PATENTED]



## • Telescoping boom adjustment while under load

- Ratchet screw jack adjusts boom under load
- 360 degree rotation of crane on sleeve bearing
- DIN-Rated hand winch equipped standard with a load holding weatherproof Weston brake
- Quick connect winch handle with power drill adapter included
- Smart Latch technology at boom/mast connection
- · Corrosion resistant zinc plated finish
- · Headache Ball (OZHB10) available and sold separately

• Carrying case (OZRB1) available and sold separately (excludes TP2500)






TELE-PR

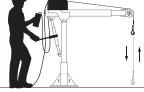


Ratchet screw jack adjusts boom under load



| Weight (excluding winch) | Boom | Mast | Net |
|--------------------------|------|------|-----|
| OZTP500DAV (lbs)         | 88   | 23   | 111 |
| OZTP1200DAV (lbs)        | 102  | 36   | 138 |
| OZTP2500DAV (lbs)        | 288  | 62   | 350 |





Detach winch handle for drill option

AC and DC power winches available


OZTP1200DAV shown with optional OZPED1-TP pedestal base and OZGAL.25-55B wire rope assembly

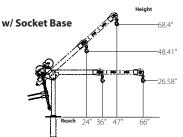
Bases and cable assemblies sold separately

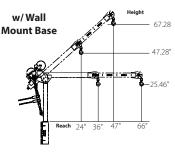
# **WIRE/SYNTHETIC ROPE ASSEMBLIES** (sold separately)

All cable assemblies come with swaged ball and swivel hook with latch. Custom cable length available.

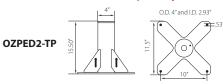
Manual winch: 3/16" - 80 ft max. lift length • 1/4" - 55ft max. lift length AC/DC Electric Winch: 3/16" - 90 ft max. lift length • 1/4" - 45ft max. lift length See wire & synthetic rope assemblies page 35

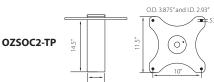






## **OZTP500DAV BASES** (sold separately) *Comes with mounting template.*









3.875"

## **OZTP500DAV LOAD RATINGS - Horizontal Boom Angle**

- Based on 3/16 inch wire or Ultrex synthetic rope

| Load Ratings (lbs.)    | 1st. Layer | Mid Drum | Full Drum |
|------------------------|------------|----------|-----------|
| Boom Position 1 at 36" | 500 lbs.   | 500 lbs. | 500 lbs.  |
| Boom Position 2 at 46" | 430 lbs.   | 430 lbs. | 430 lbs.  |
| Boom Position 3 at 56" | 350 lbs.   | 350 lbs. | 350 lbs.  |
| Boom Position 4 at 66" | 300 lbs.   | 300 lbs. | 300 lbs.  |

## **OZTP500DAV LOAD RATINGS - 45° Boom Angle**

– Based on 3/16 inch wire or Ultrex synthetic rope

| Load Ratings (lbs.)    | 1st. Layer | Mid Drum | Full Drum |
|------------------------|------------|----------|-----------|
| Boom Position 1 at 23" | 500 lbs.   | 500 lbs. | 500 lbs.  |
| Boom Position 2 at 30" | 500 lbs.   | 500 lbs. | 500 lbs.  |
| Boom Position 3 at 37" | 500 lbs.   | 500 lbs. | 500 lbs.  |
| Boom Position 4 at 44" | 450 lbs.   | 450 lbs. | 450 lbs.  |

Load ratings shown are based on a manual winch. Load ratings will vary depending on wire or synthetic rope length and diameter. Dimensions and illustrations are for reference only and subject to change without notice.

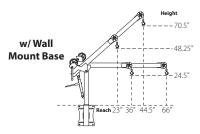




#### **OZTP1200DAV DIMENSIONS**

# Horizontal and 45° Boom Position -69.75 w/ Socket Base

w/ Pedestal Base



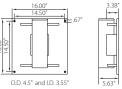
## **OZTP1200DAV BASES** (sold separately) Comes with mounting template.











#### **OZTP1200DAV LOAD RATINGS - Horizontal Boom Angle**

- Based on 3/16 inch wire rope

| Load Ratings (lbs.)    | 1st. Layer | Mid Drum | Full Drum |
|------------------------|------------|----------|-----------|
| Boom Position 1 at 36" | 800 lbs.   | 800 lbs. | 550 lbs.  |
| Boom Position 2 at 46" | 800 lbs.   | 800 lbs. | 550 lbs.  |
| Boom Position 3 at 56" | 750 lbs.   | 750 lbs. | 550 lbs.  |
| Boom Position 4 at 66" | 650 lbs.   | 650 lbs. | 550 lbs.  |

## **OZTP1200DAV LOAD RATINGS - Horizontal Boom Angle**

- Based on 1/4 inch wire rope or 3/16 inch Ultrex synthetic rope

| Load Ratings (lbs.)    | 1st. Layer | Mid Drum | Full Drum |
|------------------------|------------|----------|-----------|
| Boom Position 1 at 36" | 1200 lbs.  | 875 lbs. | 550 lbs.  |
| Boom Position 2 at 46" | 900 lbs.   | 875 lbs. | 550 lbs.  |
| Boom Position 3 at 56" | 750 lbs.   | 750 lbs. | 550 lbs.  |
| Boom Position 4 at 66" | 650 lbs.   | 650 lbs. | 550 lbs.  |

## **OZTP1200DAV LOAD RATINGS - 45° Boom Angle**

Based on 3/16 inch wire rope

| Load Ratings (lbs.)       | 1st. Layer | Mid Drum | Full Drum |  |
|---------------------------|------------|----------|-----------|--|
| Boom Position 1 at 23"    | 800 lbs.   | 800 lbs. | 550 lbs.  |  |
| Boom Position 2 at 30.25" | 800 lbs.   | 800 lbs. | 550 lbs.  |  |
| Boom Position 3 at 37.25" | 800 lbs.   | 800 lbs. | 550 lbs.  |  |
| Boom Position 4 at 44 5"  | 800 lbs    | 800 lbs  | 550 lbs   |  |

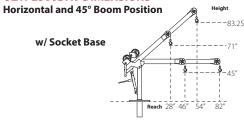
## **OZTP1200DAV LOAD RATINGS - 45° Boom Angle**

- Based on 1/4 inch wire rope or 3/16 inch Ultrex synthetic rope

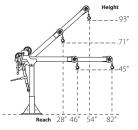
| Load Ratings (lbs.)       | 1st. Layer | Mid Drum | Full Drum |  |
|---------------------------|------------|----------|-----------|--|
| Boom Position 1 at 23"    | 1200 lbs.  | 875 lbs. | 550 lbs.  |  |
| Boom Position 2 at 30.25" | 1200 lbs.  | 875 lbs. | 550 lbs.  |  |
| Boom Position 3 at 37.25" | 1100 lbs.  | 875 lbs. | 550 lbs.  |  |
| Boom Position 4 at 44.5"  | 950 lbs.   | 875 lbs. | 550 lbs.  |  |

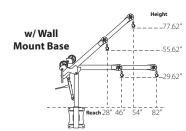
Load ratings shown are based on a manual winch • See page 25 for electric winch load ratings.

### **OZTP2500DAV DIMENSIONS**

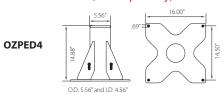






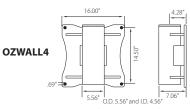


## **OZTP2500DAV BASES** (sold separately) Comes with mounting template.









## **OZTP2500DAV LOAD RATINGS - Horizontal Boom Angle**

- Based on 1/4 inch Ultrex synthetic rope

| Load Ratings (lbs.)    | 1st. Layer | Mid Drum  | Full Drum |  |
|------------------------|------------|-----------|-----------|--|
| Boom Position 1 at 46" | 2000 lbs.  | 2000 lbs. | 1550 lbs. |  |
| Boom Position 2 at 58" | 1900 lbs.  | 1900 lbs. | 1550 lbs. |  |
| Boom Position 3 at 70" | 1600 lbs.  | 1600 lbs. | 1550 lbs. |  |
| Boom Position 4 at 82" | 1300 lbs.  | 1300 lbs. | 1300 lbs. |  |

## **OZTP2500DAV LOAD RATINGS - Horizontal Boom Angle**

Based on 3/8 inch Ultrex synthetic rope

| Dasca 011 5/ 0 111C11 01 | based on s, o men order symmetre rope |           |           |  |  |
|--------------------------|---------------------------------------|-----------|-----------|--|--|
| Load Ratings (lbs.)      | 1st. Layer                            | Mid Drum  | Full Drum |  |  |
| Boom Position 1 at 46"   | 2500 lbs.                             | 2015 lbs. | 1550 lbs. |  |  |
| Boom Position 2 at 58"   | 1900 lbs.                             | 1900 lbs. | 1550 lbs. |  |  |
| Boom Position 3 at 70"   | 1600 lbs.                             | 1600 lbs. | 1550 lbs. |  |  |
| Boom Position 4 at 82"   | 1300 lbs.                             | 1300 lbs. | 1300 lbs. |  |  |

### **OZTP2500DAV LOAD RATINGS - 45° Boom Angle**

- Based on 1/4 inch Ultrex synthetic rope

| Load Ratings (lbs.)      | 1st. Layer | Mid Drum  | Full Drum |
|--------------------------|------------|-----------|-----------|
| Boom Position 1 at 28"   | 2000 lbs.  | 2000 lbs. | 1550 lbs. |
| Boom Position 2 at 37"   | 2000 lbs.  | 2000 lbs. | 1550 lbs. |
| Boom Position 3 at 45.5" | 2000 lbs.  | 2000 lbs. | 1550 lbs. |
| Boom Position 4 at 54"   | 2000 lbs.  | 2000 lbs. | 1550 lbs. |

## **OZTP2500DAV LOAD RATINGS - 45° Boom Angle**

- Based on 3/8 inch Ultrex synthetic rope

| Load Ratings (lbs.)      | 1st. Layer | Mid Drum  | Full Drum |
|--------------------------|------------|-----------|-----------|
| Boom Position 1 at 28"   | 2500 lbs.  | 2015 lbs. | 1550 lbs. |
| Boom Position 2 at 37"   | 2500 lbs.  | 2015 lbs. | 1550 lbs. |
| Boom Position 3 at 45.5" | 2500 lbs.  | 2015 lbs. | 1550 lbs. |
| Boom Position 4 at 54"   | 2000 lbs.  | 2000 lbs. | 1550 lbs. |

Load ratings shown are based on a manual winch • Load ratings will vary depending on wire or synthetic rope length and diameter. Dimensions and illustrations are for reference only and subject to change without notice.