


TROLLEY BEAM END STOP

Key Specifications:

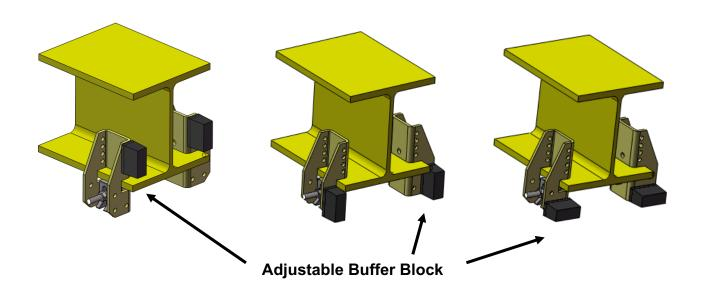
BEAM WIDTH: 3.2" TO 6.3"

MAX BEAM THICKNESS: 0.7"

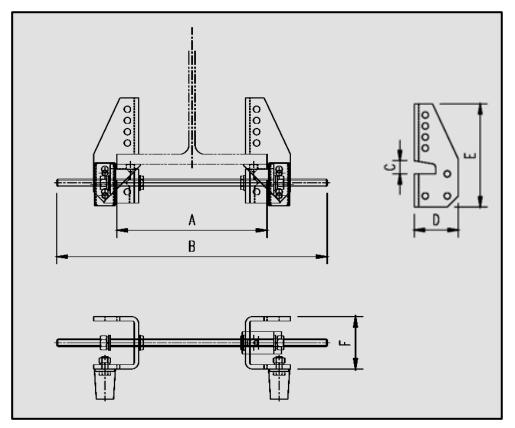


Clamps directly onto a beam's flange. Fully Adjustable.

The Bison End Stops are a great solution to simply clamp on stops for your monorail or bridge to prevent a hoist or trolley from traveling further than the clamping point. Fits S-Beams. Includes full assembly (nuts, bolts, buffer blocks, threaded rods, and brackets). The adjustable buffer blocks allow for compatibility of a wide range of hoist and trolley brands. The adjustable flange width accommodates for a variety of beam profiles.







DIMENSIONS

Α	В	С	D	Е	F
3.2" - 6.3"	9.8"	0.70"	2.36"	5.51"	2.75"

- Galvanized Steel
- Impact Force 20,000 lbs. @ 33ft/min.
- Impact Force 4,000 lbs. @ 92 ft/min.

COMES WITH 2 CLAMPS PER KIT